143 - 211 CHERRY STREET | MILFORD, CT 06460

AVAILABLE 1,748 SF - 50,306 SF + PAD WITH DRIVE THRU



















BIG BOX OPPORTUNITY REASONABLE DIVISIONS CONSIDERED



PROPERTY INFORMATION

- Over 900 parking spaces
- Located within dominant retail corridor, anchored by the Connecticut Post Mall
- Milford Plaza is easily accessed by I-95 within 1/2 mile
- Excellent visibility, pylon signage, and signalized entrance
- Traffic Count: 12,000 vehicles per day

AVAILABLE SPACE

- Space 08: 50,306 SF

- Space 12: 2,680 SF

- Space 16: 1,748 SF

- Space 17: 2,890 SF

- PAD w/ Drive Thru: 2,500 SF

AREA DEMOGRAPHICS

2023 DEMOGRAPHICS	1 MILE	3 MILE	5 MILE
POPULATION	7,005	46,035	108,090
MEDIAN HH INC	\$111,603	\$111,959	\$110,384
AVERAGE HH INC	\$157,053	\$147,967	\$142,158



www.CharterRealty.com

FOR MORE INFORMATION CONTACT:

143 - 211 CHERRY STREET | MILFORD, CT 06460

TENANTS / AVAILABILITY

#	TENANT	Sq. Ft.
01	St. Vincents Health & Wellness	5,000
02	Mathnasium	2,000
03	Dental Office	3,581
04	Edible Arrangements	1,800
05/06	Kidsense	1,800
07	School of Rock	3,500
08	BOB'S - Can Be Made Available	50,306
09	Old Street Dim Sum and Hot Pot	5,500
10	Dollar Tree	15,000
11	Planet Fitness	19,264
12	Available	2,680
13	Title Boxing Club	2,800
14	UPS	1,800
15	Whale Tea	1,334
16	Available	1,748
17	Available	2,890
18	Cloud 9 Day Spa	978
19	Barosa Indian Kitchen & Bar	3,000
20	G Mart	58,895
PAD	Available	2,500



Available

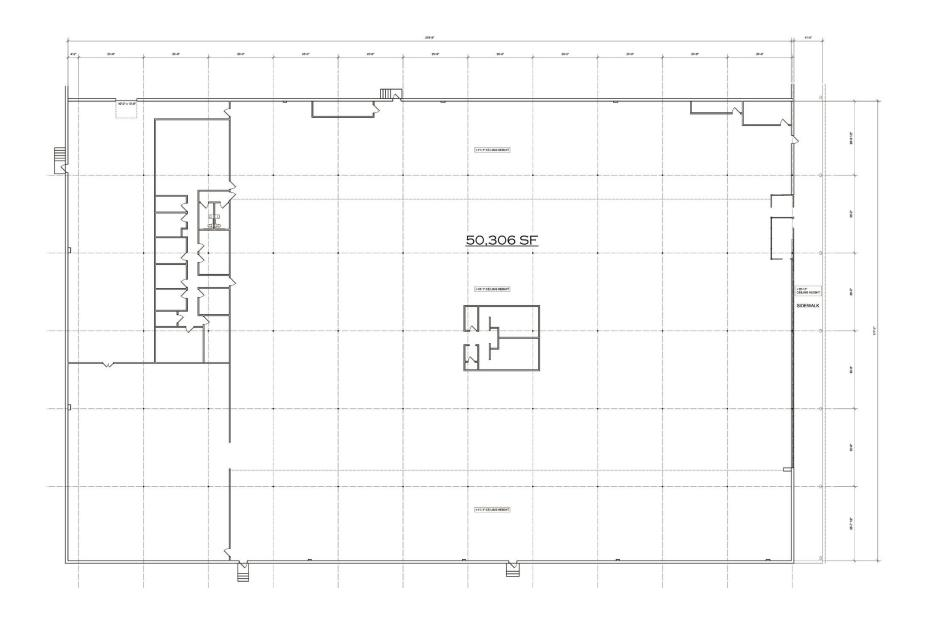


Lease Out

Occupied

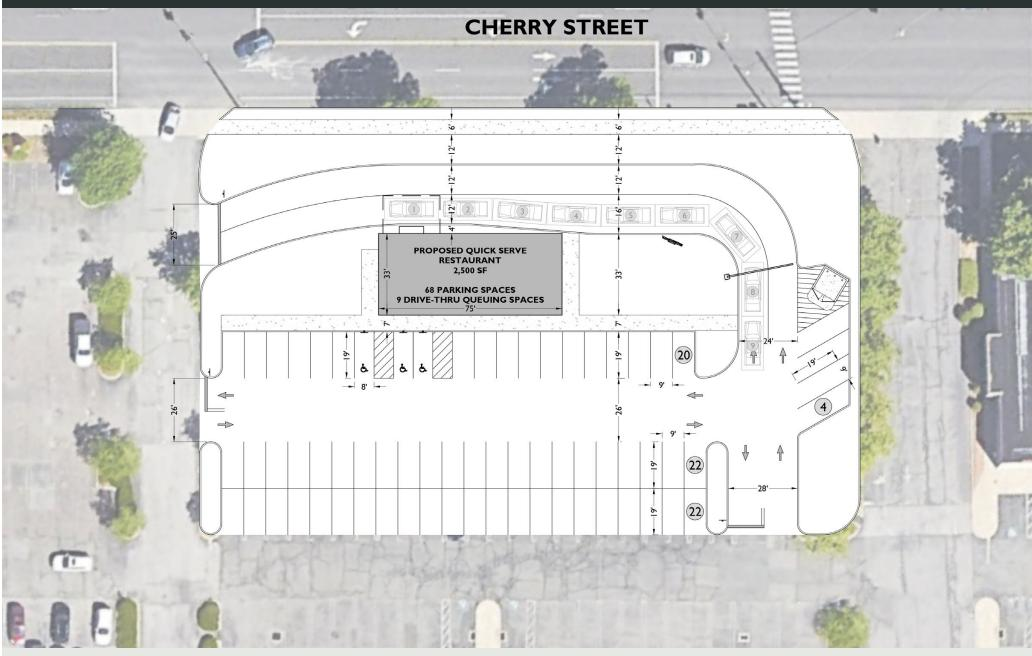


143 - 211 CHERRY STREET | MILFORD, CT 06460





143 - 211 CHERRY STREET | MILFORD, CT 06460





CHARTER REALTY

Information contained in this document has been reviewed and approved by Charter Realty; however, errors sometimes occur. Charter disclaims any warranty of any kind, expressed or implied, as to any matter whatsoever relating to this service. In no event shall Charter be liable for any indirect, special, incidental or consequential damages arising out of any use of or reliance on any content or materials contained herein.

143 - 211 CHERRY STREET | MILFORD, CT 06460

TRADE AREA DEMOGRAPHICS

1 MILE RADIUS:



Total Population: 7,005

Households: 3,107

Daytime Population: 9,961

Median Age: 45.6



Average Household Income: \$157,053

Median Household Income: \$111,603

3 MILE RADIUS:



Total Population: 46,035

Households: 19,974

Daytime Population: 46,784

Median Age: 45.6



Average Household Income: \$147,967

Median Household Income: \$111,959

5 MILE RADIUS:



Total Population: 108,090

Households: 45,159

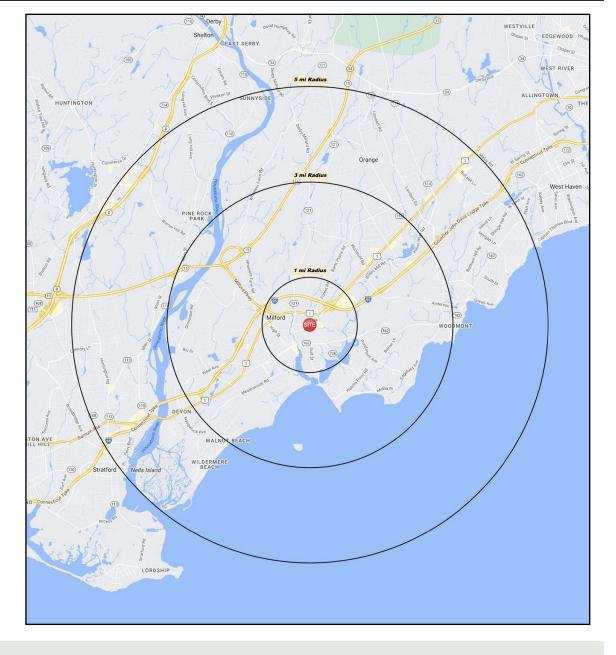
Daytime Population: 99,736

Median Age: 45.4



Average Household Income: \$142,158

Median Household Income: \$110,384





143 - 211 CHERRY STREET | MILFORD, CT 06460

10 MINUTE DRIVE TIME



TOTAL RETAIL SALES

Includes F&B



\$873,502,415

EDUCATION

Bachelor's Degree

or Higher

45%

OWNER OCCUPIED HOME VALUE

Average



\$406,222

KEY FACTS

75,170

Population

\$95,452

Median Household Income

45.3

Median Age

85,861

Daytime Population

TAPESTRY SEGMENTS

Pleasantville

Socioeconomic Traits

66% college educated. Higher labor force participation rate. Many professionals in finance, information/technology, education, or management.

Household Types

Older married-couple families, more w/o children under 18, but many w/ children over 18. years

Typical Housing

Single Family

Parks & Rec

Socioeconomic Traits

More than half of the population is college educated. This is a financially shrewd market with a diverse workforce.

Household Types

Married couples, approaching retirement age.

Typical Housing

Single Family

Golden Years

Socioeconomic Traits

Independent, active seniors nearing the end of their careers or already in retirement. Older market w/ Median age of 52. Nearly 32% of residents aged 65 or older.

Household Types

Single-person households and married-couple families w/ no children.

Typical Housing

Single Family; Multi-units

ANNUAL HOUSEHOLD SPENDING

\$4,310 Eating

Out

\$2,596

Services

Apparel &

\$7,973 Groceries \$303

Computer & Hardware

Health Care

\$8,472



143 - 211 CHERRY STREET | MILFORD, CT 06460





CHARTER REALTY

143 - 211 CHERRY STREET | MILFORD, CT 06460

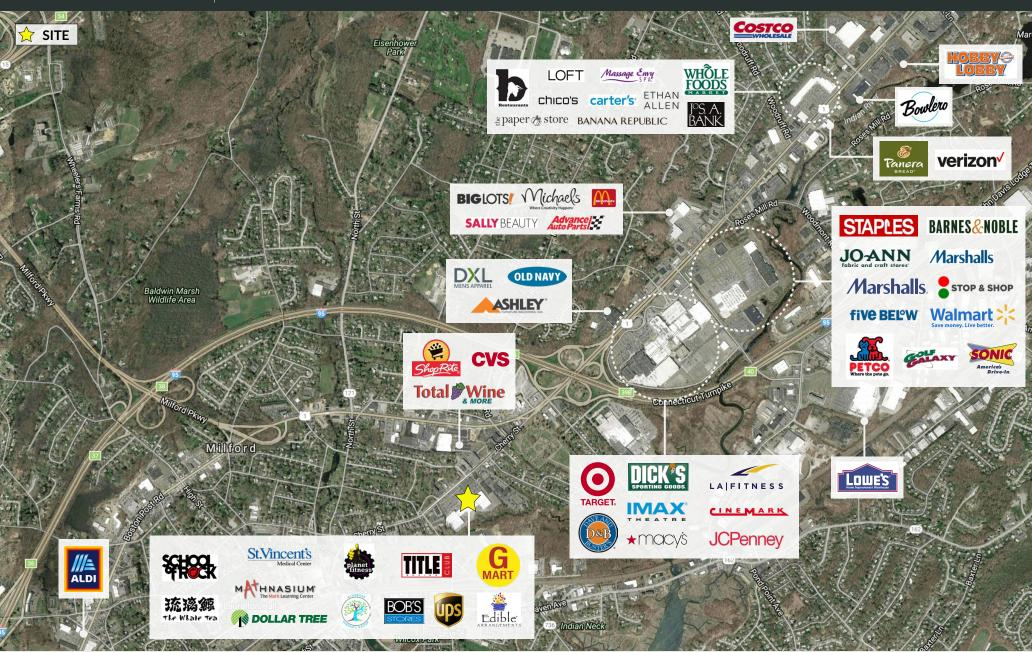




CHARTER REALTY

Information contained in this document has been reviewed and approved by Charter Realty; however, errors sometimes occur. Charter disclaims any warranty of any kind, expressed or implied, as to any matter whatsoever relating to this service. In no event shall Charter be liable for any indirect, special, incidental or consequential damages arising out of any use of or reliance on any content or materials contained herein.

143 - 211 CHERRY STREET | MILFORD, CT 06460





CHARTER REALTY

Information contained in this document has been reviewed and approved by Charter Realty; however, errors sometimes occur. Charter disclaims any warranty of any kind, expressed or implied, as to any matter whatsoever relating to this service. In no event shall Charter be liable for any indirect, special, incidental or consequential damages arising out of any use of or reliance on any content or materials contained herein.