835 WOLCOTT STREET | WATERBURY, CT 06705

AVAILABLE 1,178 SF - 17,938 SF







Price Rite



BIGLOTS! STAPLES





PROPERTY INFORMATION

- Newly Signed Pricerite, Grocery **Anchored Center**
- One Connecticut's most densely populated areas
- Excellent visibility, pylon signage, and signalized entrance
- Close proximity to I-84 & Route 8
- Abundant parking
- Traffic Counts: Wilcott Street - 20,641 VPD

AVAILABLE SPACE

- Space 03: 1,178 SF

- Space 08: 17,938 SF

AREA DEMOGRAPHICS

1 MILE	3 MILE	5 MILE
15,228	102,204	158,504
\$47,064	\$60,468	\$72,502
\$57,488	\$79,451	\$95,452
	15,228 \$47,064	15,228 102,204 \$47,064 \$60,468



www.CharterRealty.com

FOR MORE INFORMATION CONTACT:

835 WOLCOTT STREET | WATERBURY, CT 06705





835 WOLCOTT STREET | WATERBURY, CT 06705

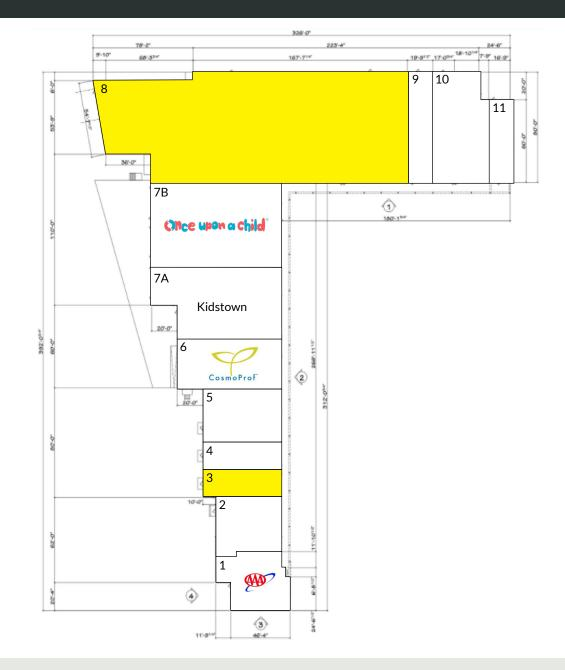
TENANTS / AVAILABILITY

#	TENANT	Sq. Ft.
01	AAA	2,077
02	Clam Diggers	2,059
03	Available	1,178
04	Shape Up Smoothies	1,192
05	Reliable Dental	2,428
06	Cosmoprof	2,803
07A	Kidstown	5,309
07B	Once Upon A Child	5,700
08	Available	17,938
09	Franco-American Social Club	1,583
10	ConnecticutCare	3,344
11	Beltone	1,000
12	US Furniture	28,500
13	Price Rite	34,500
14	Porter and Chester Institute	62,000
15	TD Bank	2,500
16	McDonalds	4,000
17	Jersey Mike's	2,146

Available

Lease Out

Occupied





835 WOLCOTT STREET | WATERBURY, CT 06705

TRADE AREA DEMOGRAPHICS

1 MILE RADIUS:



Total Population: 15,228

Households: 6,075

Daytime Population: 9,787

Median Age: 34.2



Average Household Income: \$57,488

Median Household Income: \$\$47,064

3 MILE RADIUS:



Total Population: 102,204

Households: 39,977

Daytime Population: 74,325

Median Age: 35.7



Average Household Income: \$79,451

Median Household Income: \$60,468

5 MILE RADIUS:



Total Population: 158,504

Households: 62,004

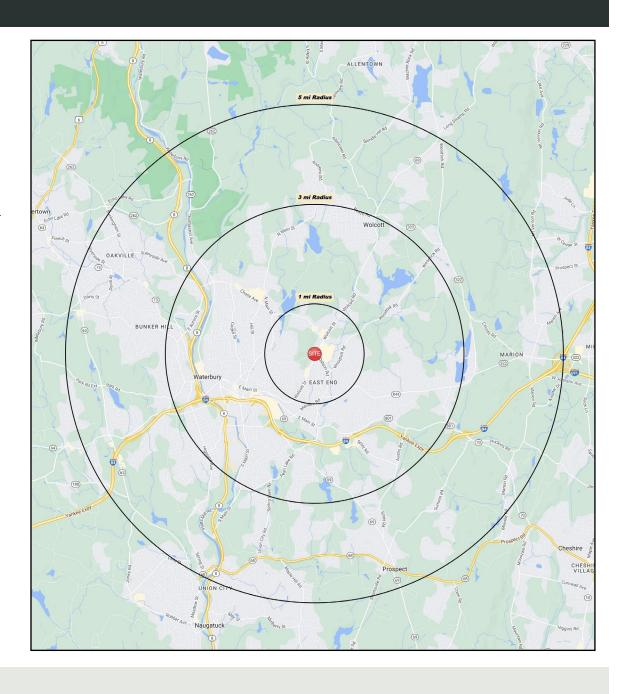
Daytime Population: 111,398

Median Age: 37.4



Average Household Income: \$95,452

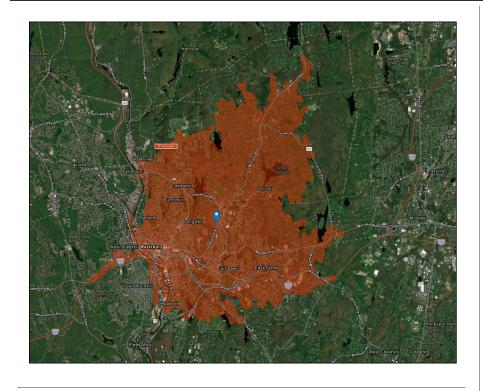
Median Household Income: \$72,502





835 WOLCOTT STREET | WATERBURY, CT 06705

10 MINUTE DRIVE TIME



TOTAL RETAIL SALES

Includes F&B

Bachelor's Degree or Higher

EDUCATION

OWNER OCCUPIED HOME VALUE

Average





\$550,782,214

20%

\$249,045

KEY FACTS

86,526

Population

\$47,585

Median Household Income

37.1

Median Age

81,314

Daytime Population

TAPESTRY SEGMENTS

Front Porches 11,178 Households

Socioeconomic Traits

Composed of a blue-collar workforce with a strong labor force participation rate.

Household Types

Young families w/ children, single parent families. singles living alone.

Typical Housing

Single Family; Multi-units

Fresh Ambitions

7,934 Households

Socioeconomic Traits

Nearly one in four is foreign-born. Supporting large families, many earners will take on overtime work when possible.

Household Types

More single-parent than married-couple families.

Typical Housing

Multi-unit Rentals; Single Family

Parks & Rec

3.243 Households

Socioeconomic Traits

More than half of the population is college educated. This is a financially shrewd market with a diverse workforce.

Household Types

Married couples, approaching retirement age.

Typical Housing

Single Family

ANNUAL HOUSEHOLD SPENDING

Groceries

\$2,553 Eating

Out

\$1,563 Apparel &

Services

\$4,810

\$184

Computer & Hardware

Health Care

\$4,675



CHARTER REALTY

835 WOLCOTT STREET | WATERBURY, CT 06705





0 8' 16' 32'





835 WOLCOTT STREET | WATERBURY, CT 06705





835 WOLCOTT STREET | WATERBURY, CT 06705





CHARTER REALTY

Information contained in this document has been reviewed and approved by Charter Realty; however, errors sometimes occur. Charter disclaims any warranty of any kind, expressed or implied, as to any matter whatsoever relating to this service. In no event shall Charter be liable for any indirect, special, incidental or consequential damages arising out of any use of or reliance on any content or materials contained herein.