74 MAIN STREET | MEDWAY, MA 02053


AVAILABLE 2,700 SF











PROPERTY INFORMATION

- GLA 45,296 SF
- Located on Route 109, across from Shaws and CVS. next to OSJL
- Traffic Count: Main Street - 15,608 VPD

AVAILABLE SPACE

- Space 02: 2,700 SF

- Coming Available - Space 16: 2,700 SF

AREA DEMOGRAPHICS

2023 DEMOGRAPHICS	1 MILE	3 MILE	5 MILE
POPULATION	4,835	29,118	71,428
MEDIAN HH INC	\$149,298	\$164,675	\$157,655
AVERAGE HH INC	\$187,144	\$219,612	\$202,485



www.CharterRealty.com

74 MAIN STREET | MEDWAY, MA 02053





74 MAIN STREET | MEDWAY, MA 02053

TRADE AREA DEMOGRAPHICS

1 MILE RADIUS:



Total Population: 4,835

Households: 1,792

Daytime Population: 3,927

Median Age: 41.1



Average Household Income: \$187,144

Median Household Income: \$149,298

3 MILE RADIUS:



Total Population: 29,118

Households: 10,309

Daytime Population: 15,122

Median Age: 40.8



Average Household Income: \$219,612

Median Household Income: \$164,675

5 MILE RADIUS:



Total Population: 71,428

Households: 25,911

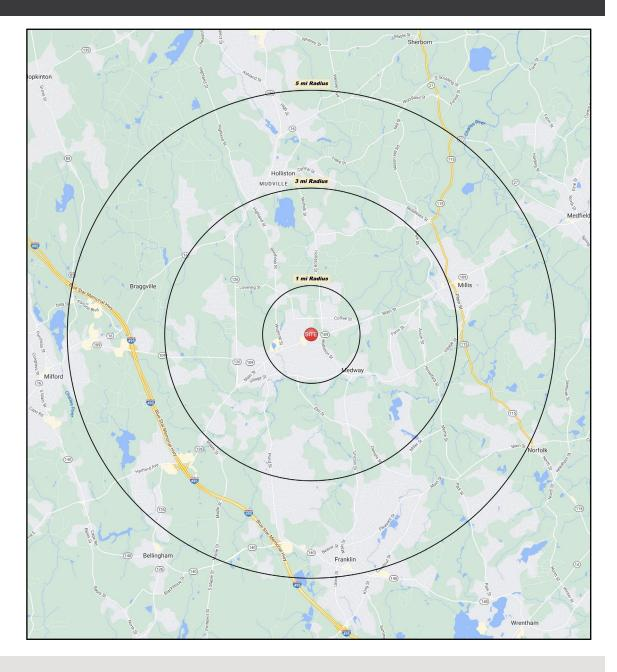
Daytime Population: 51,190

Median Age: 40.5



Average Household Income: \$202,485

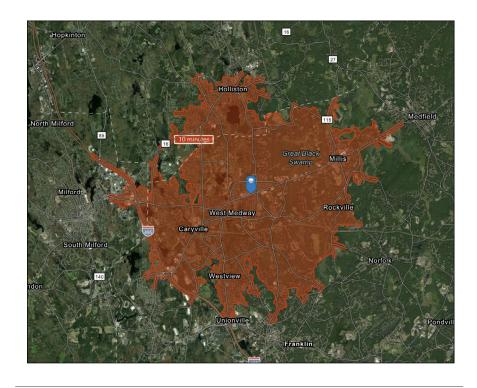
Median Household Income: \$157,655





74 MAIN STREET | MEDWAY, MA 02053

10 MINUTE DRIVE TIME



TOTAL RETAIL SALES

Includes F&B

\$548,607,112

EDUCATION

OWNER OCCUPIED HOME VALUE

Bachelor's Degree or Higher

Average



60%

\$610,662

KEY FACTS

38,024

Population

\$153,846

Median Household Income

43.0

Median Age

30,784

Daytime Population

TAPESTRY SEGMENTS

Savvy Suburbanites

3.581 Households

Professional Pride

3,447 Households

Pleasantville

Socioeconomic Traits

Residents are well educated. well read, and well capitalized. Families include empty nesters. Higher labor force participation rate at 67.9%.

Household Types

Married couples with no children or older children; average household size is 2.85.

Typical Housing

Single Family

Socioeconomic Traits

Residents highly qualified in the science, technology, law, or finance fields: Their annual household income runs at more than twice the US level.

Household Types

Families are mostly married couples (almost 80% of households), and nearly half of these families have kids.

Typical Housing

Single Family

3.070 Households

Socioeconomic Traits

66% college educated. Higher labor force participation rate. Many professionals in finance, information/technology, education, or management.

Household Types

Older married-couple families, more w/o children under 18. but many w/ children over 18. years

Typical Housing

Single Family

ANNUAL HOUSEHOLD SPENDING

\$6,265 Eating

Out

\$3,764

Services

Apparel &

\$11,333 Groceries

\$433

Hardware

\$12,308 Computer &

Health Care



CHARTER REALTY

74 MAIN STREET | MEDWAY, MA 02053





Information contained in this document has been reviewed and approved by Charter Realty; however, errors sometimes occur. Charter disclaims any warranty of any kind, expressed or implied, as to any matter whatsoever relating to this service. In no event shall Charter be liable for any indirect, special, incidental or consequential damages arising out of any use of or reliance on any content or materials contained herein.

74 MAIN STREET | MEDWAY, MA 02053





74 MAIN STREET | MEDWAY, MA 02053







