1012 WOLCOTT STREET | WATERBURY, CT 06705

AVAILABLE 6,665 SF








STOP & SHOP









PROPERTY INFORMATION

- Located in the heart of Waterbury's primary retail corridor
- Potential retail opportunity with 7 garage bay doors or pad site
- Excellent street frontage and visibility on Wolcott Street with pylon signage
- Convenient access to and from I-84 & Route 8 thoroughfare
- New tenants on Wolcott Street include: TJ Maxx, PetSmart, and Stop & Shop
- Traffic Counts: Wolcott Street - 20.641 VPD

AVAILABLE SPACE

- Available 6,665 sf

AREA DEMOGRAPHICS

2024 DEMOGRAPHICS	1 MILE	3 MILE	5 MILE
POPULATION	13,239	99,522	156,809
MEDIAN HH INC	\$49,298	\$60,174	\$72,111
AVERAGE HH INC	\$58,583	\$79,282	\$95,174



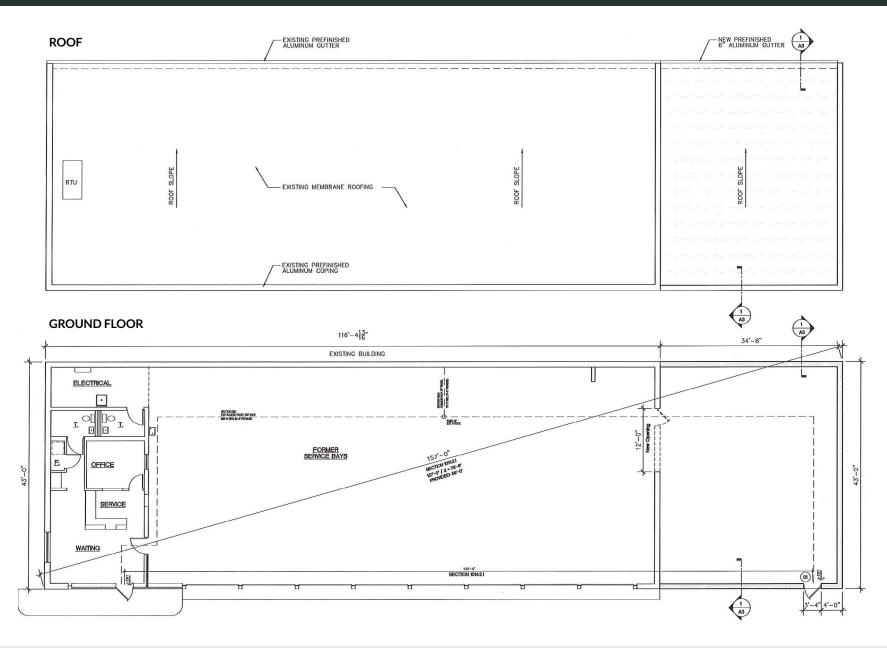
www.CharterRealty.com

FOR MORE INFORMATION CONTACT:

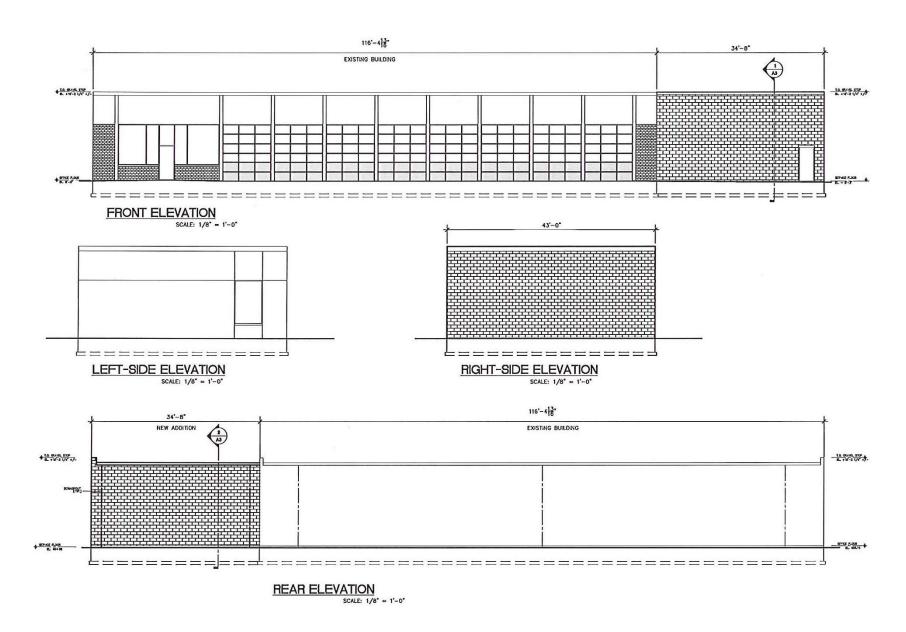
WILLIAM CAFERO 203.683.1566 William@CharterRealty.com

ASHER ZELSON 203.653.8186 Asher@CharterRealty.com

EVERETT ZELSON 203.614.1109 <u>Everett@CharterRealty.com</u>









1012 WOLCOTT STREET | WATERBURY, CT 06705

TRADE AREA DEMOGRAPHICS

1 MILE RADIUS:



Total Population: 13,239

Households: 5,377

Daytime Population: 9,072

Median Age: 34.9



Average Household Income: \$58,583

Median Household Income: \$49,298





Total Population: 99,522

Households: 38,820

Daytime Population: 72,705

Median Age: 35.6



Average Household Income: \$79,282

Median Household Income: \$60,174

5 MILE RADIUS:



Total Population: 156,809

Households: 61,281

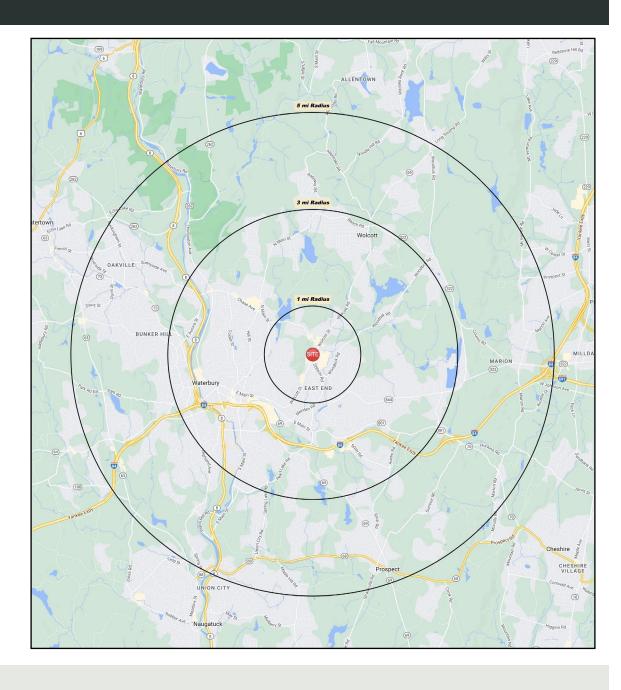
Daytime Population: 110,637

Median Age: 37.4



Average Household Income: \$95,174

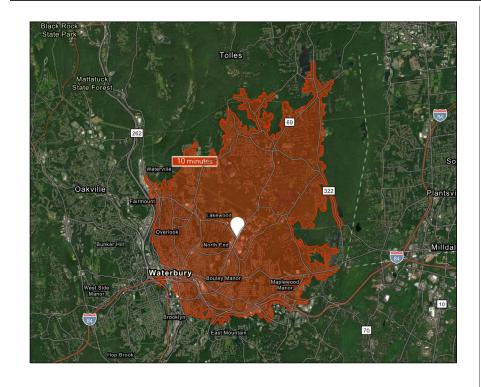
Median Household Income: \$72,111





1012 WOLCOTT STREET | WATERBURY, CT 06705

10 MINUTE DRIVE TIME



TOTAL RETAIL SALES

Includes F&B

Bachelor's Des

Bachelor's Degree or Higher

EDUCATION

ee





\$492,132,221

20%

\$249,785

OWNER OCCUPIED

HOME VALUE

Average

KEY FACTS

77,219

Population

\$47,370

Median Household Income

37.4

Median Age

73,816

Daytime Population

TAPESTRY SEGMENTS

Front Porches

9,893 Households

Socioeconomic Traits

Composed of a blue-collar workforce with a strong labor force participation rate.

Household Types

Young families w/ children, single parent families, singles living alone.

Typical Housing

Single Family; Multi-units

Fresh Ambitions

7.365 Households

Socioeconomic Traits

Nearly one in four is foreign-born. Supporting large families, many earners will take on overtime work when possible.

Household Types

More single-parent than married-couple families.

Typical Housing

Multi-unit Rentals; Single Family

Parks & Rec

2.931 Households

Socioeconomic Traits

More than half of the population is college educated. This is a financially shrewd market with a diverse workforce.

Household Types

Married couples, approaching retirement age.

Typical Housing

Single Family

ANNUAL HOUSEHOLD SPENDING

\$2,553Eating

Out

\$1,566

Services

Apparel &

\$4,819Groceries

\$184

Computer & Hardware

Health Care

\$4,682



CHARTER REALTY









1012 WOLCOTT STREET | WATERBURY, CT 06705





CHARTER REALTY









